

Davenport Online

FREQUENTLY ASKED QUESTIONS

- 1. How do I add a Stock to my Watch List?
- 2. How often is the Watch List Updated?
- 3. How do I access the Quote Feature for a specific Stock?
- 4. On what page can I view all accounts at once?
- 5. How do I find the Total Value for my Household Account?
- 6. How do I find performance for an entire Household?
- 7. How can I customize what fields are shown in a specific view?
- 8. How do I see totals for Daily Price Change and Expected Income?
- 9. How can I find the Ticker Symbol for a specific company?
- 10. How do I view the status of orders in my account?
- 11. How secure is my information on Davenport Online?
- 12. How do I change my password?
- 13. How do I change my email address?
- 14. How do I view my last Statement?
- 15. Can I change my account nickname?
- 16. Can I pay bills online?
- 17. How do I view my individual stock information?

For assistance, contact Davenport Online Support

1-888-742-1863 or support@investdavenport.com Monday-Thursday 9 a.m.-5 p.m. ET Friday 9 a.m.-4:15 p.m. ET

1. How do I add a Stock to my Watch List?

• Navigate to the Tools page. Tools > Watch List

Advisor	Portfolio	Transact	Research	Tools	Communications	Go paperless 📈 🖂 🌣
Watchlist	Educational Res	ources F	Helpful Links	Mobile Center		
						Turn Help ON as of 2:14 PM ET 🔁
My Wate	chlists					Quotes at least 15 mins delayed

• Enter a symbol in the box labeled "Enter name or symbol" and click "Add" button

My Watchlists	Quotes at least 15 mins delayed
View S&P 500 V Saved as My Default Watchlist Rename Delete Create New Watchlist Refresh Watchlist	
For optimal performance, only 50 holdings are allowed per watchlist. AMAR Add	

• You should see the symbol in your list

My Watchlists						Quotes at least	15 mins delayed
View S&P 500 V Saved as My Default Watchlis	t Rename Delet	e Create Nev	Watchlist Refresh Watch	hlist			
For optimal performance, only 50 holdings are allow	ved per watchlist.	Enter name or s	ymbol	Add			
Summary Shares Gain/Loss Performance							
Stocks (3)							
		LAST	TODAY'S		SHARE	MARKET	
NAME	SYMBOL	PRICE	CHANGE	5 DAY CHANGE	VOLUME	CAP	
T	Ψ	Ŧ	∇	∇	$\overline{\nabla}$	T	
Trade Amarillo Biosciences Inc	AMAR	\$0.51	\$0.00 0.00%	0.00%	2,973	\$21.45M	×

2. How often is the Watch List updated?

• The watch list should update every time you visit the summary page. Mutual funds will only update at the close of the market day. You can also click on Refresh Watchlist above the Enter name or symbol box.

My Watchlists		
View S&P 500 ∨	Saved as My Default Watchlist Rename Dele	Create New Watchlist Refresh Watchlist
For optimal performa	ance, only 50 holdings are allowed per watchlist.	Enter name or symbol Add

3. How do I access the Quote Feature for a specific Stock?

- For accounts on the Watch List
 - Navigate to the Tools page. Tools > Watch List
 - Click on the name of the stock you wish to get a quote

My Watch	lists						Quotes at least	15 mins delayed
View S&P 5	500 🗸 Saved as My Default Watchlist	Rename Dele	te Create New	Watchlist Refresh Watch	hlist			
For optimal p	performance, only 50 holdings are allowed	per watchlist.	Enter name or sy	ymbol	Add			
Summary	Shares Gain/Loss Performance							
Stocks (3)								
	N6ML	SYMBOL	LAST PRICE	TODAY'S CHANGE	5 DAY CHANGE	SHARE VOLUME	CAP	
	$\overline{\gamma}$	Ŧ	Ŧ	-	Ŧ	+	Ŧ	
Trade	Amarillo Biosciences Inc	AMAR	\$0.51	\$0.00 0.00%	0.00%	2,973	\$21.45M	×
Trade	Amazon.com inc	AMZN	\$3,382.20	\$10.00 0.2965%	14.H2%	2,206,563	\$1.70T	×
Trade	Woori Financial Group Inc	WF	\$27.68	\$0.70 2.5945%	+1.76%	5,560	\$6.66B	×

• The quote screen will appear

Sector Retail Irade	Industry Internet Retai	I Quote is Delayed				
ast Price \$3,381.70	3,380.54/1	Ask/Size 3,381.68/1	Valumo 2,230,414	52 Week Range 2,038 3,552.25 1/13/2020 9/2/2020		Ira
loday's Change (\$9.50) +0.	28% Philad	elphia	Exchange Last Sale	Exchange/Vol.		
239 PM FT 4/12/2021 Mar	ket data is delayed					
ov Low Day High \$3.	351.15 - \$3,395.04 Y	TD % Change (price) 3.	83% Most Recent Divide	nd - Ex Dividend Date - Dividend Yield ()	Annualized Dividend ()	

4. On what page can I view all accounts at once?

- Under Portfolio, click Overview
- Click the drop down arrow and make sure All Accounts is selected

Advisor	Portfolio	Transact	Research	Tools	Communica	ations			Go paperless 📈
Overview	Balances	Holdings Va	aluation Over Time	Unrealiz	ed Gain/Loss	Realized Gain/Loss	History	Projected Cash Flow	
Viewing:	All Accounts		In USD						

• View all accounts (you can also tailor the page to view single accounts as well). Click on the + next to All Accounts to expand the list; Click on the - icon to collapse

Viewing: All Accounts	✓ In USD		
Summary As of 3:05 PM ET 05/14/2	2021		
	TOTAL VALUE	DAY CHANGE	UNREALIZED GAIN/LOSS*
All Accounts	2,059,573.82	+11,763.15 (0.57%)	+600,060.04 (42.92%)
'Unrearzed Gain/Loss value is b	pased on positions and quotes as of pre	evious close.	
	TOTAL VALUE	DAY CHANGE	UNREALIZED GAIN/LOSS*
	2,059,573.82	+11,763.15 (0.57%)	+600,060.04 (42.92%)
'Unrealized Gain/Loss value is b	based on positions and quotes as of pre	evious close.	
ACCOUNT	MARKET VALUE	DAY CHANG	UNREALIZED GAIN/LOSS
	49,791.03		
	508,552.82	+1,053.64 (0.219	6) +159,010.60 (45.63%)
	400.546.33	+4,450.11 (1.119	6) +39,331.17 (11.02%)

5. How do I find the Total Value for my Household Account?

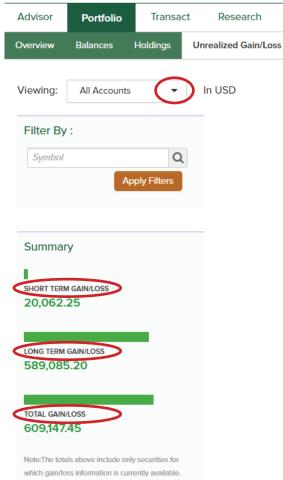
- Go to the Portfolio tab, click Overview
- Make sure the Drop Down menu is selected on All Accounts

Advisor	Portfolio	Transac	t Research	Tools	Communio	ations	
Overview	Balances	Holdings	Unrealized Gain/Loss	Realize	d Gain/Loss	History	Projected Cash Flow
Viewing:	All Accounts		In USD				
Summary	As of 11:43 AM ET 0	05/14/2021					
0		e is based on p	2,056,781	1.31 +8,9			UNREALIZED GAIN/LOSS
		A	SSET CLASS		CURRENT VALU	E	PERCENT OF TOTAL
		E	quities		1,563,662.9	94	76.02%
			ther		308,742.3	32	15.01%

6. How do I find the performance for an entire Household?

- Under Portfolio click Unrealized Gain/Loss
- Make sure in the drop down menu you have selected All Accounts

Τος



which gain/loss information is currently available. Securities without updated pricing (marked as N/A) are EXCLUDED from the total.

7. How can I customize what fields are shown in a specific view?

<u>Sort</u>

The sorting feature enables you to reorder the information in ascending or descending order. A sort can be applied to any page with a table-like structure. To sort the information, click on a required column heading to sort in ascending order, and click the heading again to sort the information in descending order. An ascending sort order is identified by an upward triangle; the descending sort order is identified by a downward triangle. The indicator appears in the column used for sorting.

			COUNT		
DATE	ACCOUNT	ТҮР	E SECURITY ID	ACTIVITY	NET AMOUNT

<u>Filter</u>

The filtering feature enables you to limit the information displayed in a page. The platform offers many filter criteria that you can use to display the information according to your requirements. The filter criteria differ from page to page. The most common filter criteria are:

- Symbol, Name, CUSIP
- Time Period
- View By
- Transaction
- Cash flow type (appears only in the Projected Cash Flow page)

To filter the information, provide information for the required filter and click the **Apply Filters** button.

8. How do I see totals for Daily Price Change and Expected Income?

<u>Portfolio</u>

The Holdings tab will show quantity, last price, market value/change, day change

Advisor	Portfolio	Transad	t Re	search	Tools	Communic	ations				Go paperless	5 🔏 🖂
Overview	Balances	Holdings	Unrealize	ed Gain/Loss	Realized G	Gain/Loss	History	Projected Cas	h Flow			
/iewing:	All Accounts	5 🔻	In USI	D							As of 11:53 /	AM ET 05/14/2021
Summary	y of Holding	s	-	SECURITY ID					QUA LAST I	NTITY PRICE ¹	MARKET VALUE MARKET VALUE CHANGE ²	DAY CHANGE 5 DAY CHART
By Asset C	Class 💌			BABA			IR	A	1	70.00	35,528.30	2.91
			(+)			SP			11:38 AM 05/14/2021 2	08.99	+494.70 +1.41%	many
				GOOGL			IR	A		22.00	49,907.88	39.50
			(+)	ALPHABET IN	IC CL A				11:38 AM 05/14/2021 2,2	68.54	+869.00 +1.77%	m
									1,1	24.00	142,246.47	1.5838
			\oplus	APPLE INC CO	ОМ				11:38 AM 05/14/2021 126	.5538	+1,780.19 +1.27%	mum
EQUITIES				T T					1,55	5.975	50,331.90	0.1375
	916.58 (76.0		÷	AT&T INC CO	м				11:38 AM 05/14/2021 32	.3475	+213.95 +0.43%	m

Symbol or CUSIP	
IME PERIOD	
Last 7 Days	•
From Date 🛗 to To Dat	te 🏢
From Date to To Dat	te 🛗

Projected Cash Flow

On the Projected Cash Flow tab, filter by Time Period and Cash Flow Type and click Apply Filters. The Total will update based on your selection. Click on View Cash Flow Distribution to see additional details.

Overview	Balances	Holdings	Unrealized Gain/Loss	Realized Gain/Loss	History	Projected Cash Flow
Viewing:	All Account	ts 🔻	In USD			
ncoming	Cash Flow				→ Vie	w Cash Flow Distributior
Filter By	:		Total			276,489.68
TIME PERIO	D		Total Projected Cash			13,002.00
Next 1 Yea	ar	-	Projected Inco	me:		13,002.00
CASH FLOW	/ TYPE		Total Reinvested Income	è		4,778.64
Projected		-	Current Cash Managem	ent Balance		258,709.04
Include	Mutual Fund Inco	ome	* Denotes a projection of an	unannounced dividend.		

9. How can I find the Ticker Symbol for a specific company?

<u>Markets</u>

The Markets tab enables you to view market updates, market movers, advancers/ decliners, access to real-time market news and events.

dvisor	Portfolio	Transact	Research	Tools	Communications
larkets	Quotes & New	s Investing	– Tools Rateboa	rd	
/larkets	s Today				

Quotes & News

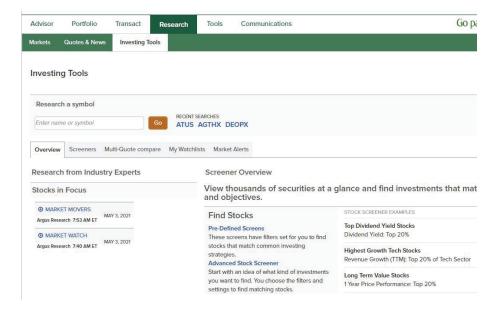
The Quotes & News tab enables you to view quotes for stocks, options, mutual funds, or ETFs. This tab also enables you to obtain the latest news headlines for each position, as well as detailed information including last bid, ask, and volume numbers. From this tab, you can view the following:

- Research from industry sources
- Market headlines

			and the second sec				
Markets	Quotes & News	Investing T	ools				
Overvie	W						
Researc	ch a symbol						
Enter nar	ne or symbol			SEARCHES	OPX		
		10		20003400			
Today's	Events (156)	May 03, 20	21	Top Perf		_	
Economic Splits (5)	cs (12) Earnings (26) Dividends (113)	Large Cap	o Stocks	60% A	Traded Funds*
Economic I	Events			Ma		1 40 NM	W w 40
	New York Federal Williams Speech	Reserve Bank Pre	sident John	In	Japon	20 20	20
11:30 AM ET	3-Month Bill Auctio	n		Rn	1	- W	m ~ °
11:30 AM ET	3-Month Bill Auctio	n		Feb 1	Mar Apr		-20
				rep	Mar Apr	May Feb M	ar Apr May

Investing Tools

The Investing Tools tab enables you to view predefined stock, ETF and mutual fund screeners; compare stocks and funds for profile, performance, risk, and much more.



10. How do I view the status of orders in my account?

Click on the Transact tab and then under Order Status, you can change your Account View to see All Accounts or select the drop down to see your other accounts. This information is based on a 15 to 20 minute delay, please be sure to refresh your page.

Advisor	Portfolio	Transact	Research	Tools Commu	inications		Go paperle	ss 🔏 🗹
Order Status	Pay Bills							
Viewing:	All Accounts	•	In USD					
Filter By	All Accounts	_					As of 1	:07 PM ET 05/12/20
Symbol c					TRANSACTION	QUANTITY	PRICE	
TRADE STA	_		DATE	ACCOUNT	SECURITY ID	TYPE	DURATION STATUS	ACTION
All	_		There are no re-	cords to display				
	_		_					
Download								
Print								

11. How secure is my information on Davenport Online?

Davenport Online incorporates One-Time Passcode — an added security feature to ensure the safety and security of your account information. Upon your first visit to Davenport Online, or if you are just registering, follow the set up prompts.

After you are registered, you can also go to the Communications tab and then to Settings. Next to One-Time Passcode Methods, click Edit. Enter your Contact Method choice, your Phone Number and a Device Nickname. You will be sent a code to your device. Enter the code you were sent and click Continue.

BUILDING WEALTH TOGETHER	
One-Time Passcode For your protection, we need to confirm your identity by sending you a One-Time Passcode to the cont	and much ad user a later to bloc?
Select Contact Method	2 Once you receive your code enter it here.
Cell : SMS/Text Send Code	Enter Code
Remember My Device	Tip:
3 Would you like to access your accounts from this device in the future without the need for a One	-Time Passcode? Under Remember My
Check "No" if you are using a public device	Device, click on the circle
○ Yes ○ No	next to Yes so you don't
NOTE: Your device will be remembered for 120 days Cancel Contin	need to get this code each time you log in.
Const.	

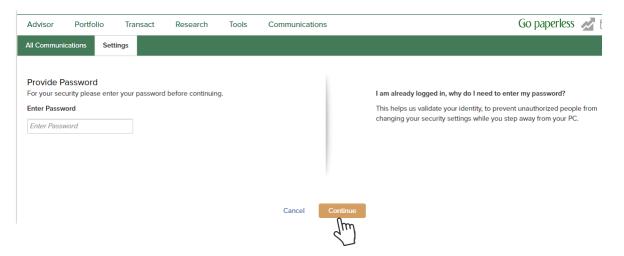
Text STOP to 75780 or 59422 to cancel | Text HELP to 75780 or 59422 for help or call your Representative message & data rates may apply: SMS Terms & Conditions Supported wireless carriers: AT&T Mobility, Boost, Metro PCS, Nextel, Sprint, T-Mobile, Verizon Wireless.

12. How do I change my password?


Once you are logged into Davenport Online, go to the Communications tab and then to Settings. Under Security Settings, click on Edit next to Password.

Advisor	Portfolio	Transact	Research	Tools	Communicatio	ons
All Communica	ations Set	tings				
Security Se	ettings		e-Delivery	Preferenc	es	
Password		Edit	Email Ac	dress(es)		•
Ono Timo Pos	scode Method	s Edit				
One-Time Fas	beode mealod					
Security Email	Address	Edit	-	@YAHOO.C	OM Edit Delete	

Enter your current Password and click Continue.



Enter your New Password following the parameters shown; confirm your New Password; and click Continue.



13. How do I change my email address?

Access your account. Go to the Communications tab and then to Settings. Under e-Delivery Preferences, click on Edit next to the email address you want to change (there may be more than one if you set up your account with multiple addresses).

ns Setting	s	
ngs		e-Delivery Preferences
	Edit	Email Address(es)
de Methods	Edit	
dress	Edit	@YAHOO.COM Edit
		@YAHOO.COM Edit Delete

A box will pop up for you to enter the new email address (note: you will need to enter it twice) and click Save.

Email	Edit Email Address	8
		Cancel Save

14. How do I view my last Statement?

Go to the Communications tab and under Message Center, select Statements & Reports. Select the timeframe you want to view or select All and then click Apply Filters.

Advisor Portfolio Trans	act Research	Tools	Communications			Go paperless 🔬 🖂
All Communications Settings						
Viewing: All Accounts	In USD					
Message Center	State	ments & Rej	ports 🕕			Combine Document
All Documents	TIME PE	RIOD				
Statements & Reports	All		▼ From Date 🗎	To To Date	Apply Filters	
Trade Confirmations	Last N	Ionth			Jm	
Tax Documents		Months 2 Months				
Notifications			DUNT	TYPE		INSERTS
Shareholder Communications	T ^P Custo	m Range				

15. Can I change my account nickname?

Go to Communications, then to Settings. Scroll down the page to Accounts & Groups on the left side of your screen.

Accounts & Groups Account Profile	Click the Edit Button nex Account name you want	
LName FName - DA0000000 -		
Accounts Groups		-
LName A&B - DA0000000	Accounts & Groups	
LName C&D - DA0000000	Account Profile	Type in the new name and
	LName FName - DA0000000 🔹	then click Change Nickname.
	Save Primary Account	ſ
	Accounts Groups	Account Name - DA000000
	LName A&B - DA0000000	New Account Name
	LName C&D - DA0000001	Change Nickname Delete Cancel
	LName E&F - DA0000002	(m

16. Can I pay bills online?

If you use checkwriting through Corestone[®], you can enroll in BillSuite[™]. Contact your Financial Advisor to register for BillSuite payment access.

If you have already added BillSuite to your account, when you go to the Transact tab, under Pay Bills, you can add your bill payees and schedule payments by selecting the checking account and clicking the "Launch BillSuite" button.

If you do not see this feature under Pay Bills, then you are not enrolled and if you want to register, you need to contact your Financial Advisor.

BUILDING WEALT	HIUGETHER							8, 2021 6:48 PM
Advisor Portfolio	Transact	esearch	Tools	Communications		Go p	aperless	
rder Statu Pay Bil	s							
	10000 10000000000000000000000000000000	112000						
Velcome	to BillS	uite™						
			requires an a	asset management account with a check writ	ng feature established through	ah DAVENPORT &	COMPANY	LLC. To add
IISuite [™] makes paying	bills easier than ev	er! Use of BillSuite		asset management account with a check writ ou've already added BillSuite to your accoun		<u></u>		
illSuite [™] makes paying illSuite to your account,	bills easier than even please contact DAV	er! Use of BillSuite /ENPORT & COMP	ANY LLC. If yo	-	t, you can add your bill payee	es and schedule yo	our payments	
IllSuite to your account, nmediately by simply se	bills easier than ev please contact DAV lecting the checking	er! Use of BillSuite /ENPORT & COMP g account and click	ANY LLC. If ye	ou've already added BillSuite to your accoun	t, you can add your bill payee is, please contact DAVENPOI	es and schedule yo	our payments	
IIIISuite ™ makes paying IIIISuite to your account, nmediately by simply se lo additional charge for	bills easier than even please contact DAV lecting the checking BillSuite. Fees for ac	er! Use of BillSuite /ENPORT & COMP g account and click ccess to online ser	ANY LLC. If ye king the "Laur vices may app	ou've already added BillSuite to your accoun ch BillSuite" button. If you have any question ply. Check with DAVENPORT & COMPANY LI	t, you can add your bill payee is, please contact DAVENPOI	es and schedule yo	our payments	
illSuite TM makes paying illSuite to your account, nmediately by simply se	bills easier than even please contact DAV lecting the checking BillSuite. Fees for ac	er! Use of BillSuite /ENPORT & COMP g account and click ccess to online ser	ANY LLC. If ye king the "Laur vices may app	ou've already added BillSuite to your accoun ch BillSuite" button. If you have any question ply. Check with DAVENPORT & COMPANY LI	t, you can add your bill payee is, please contact DAVENPOI	es and schedule yo	our payments	

17. How do I view my individual stock information?

Go to the Portfolio tab and then to Unrealized Gains/Loss; select a Security ID/Stock; click the + icon to expand; click View Holdings Detail or View Tax Lots. A box will pop up with details.

Advisor	Portfolio	Transact	Resea	arch T	Tools	Communic	cations				Go pa	aperless 🛃 🖂 🏟
Overview	Balances I	loldings	Unrealized G	Gain/Loss	Realized	Gain/Loss	History	Projected Cas	sh Flow			
Viewing:	All Accounts	-	In USD									Positions as of 05/20/2021
Filter By	·:					NICKN			QUANT LAST PR		TOTAL COST ² MARKET VALUE	UNREALIZED GAIN/LOSS
Symbol	Арг	Q oly Filters	Ð	MFGOII		DA				.03 .00	5.03 5.03	No Chg
			OPENING 05/21/		UNIT CO 1	ST	covered/n N/A	ONCOVERED ¹	TERM SHORT	(→View Holdings Deta →View Tax Lots 	ail
	ACCT NAM		In U	SD				~MI	MFGOII 🛞			
	Tax Lots		MARKET VALUE	TOTAL COST	UNIT COST	UNREALIZED) GAIN/LOSS COV	/ERED/NONCOVERED ¹	Hide	Но	ldings De	
	05/21/2021	5.03	5.03	5.03	1.00		0 N/A		SHORT	lax	CLots info	ormation.
	Disposition Metho Opening Transact (Non)Covered Lot Status Current Quantity Original Quantity Original Principal	ion TRAM	NSFER IN N/A 5.03 0.00	Balance Type Trade Date Settlement Dat Entry Date Amortization Y		05/21/2021 N/A 05/21/2021 0.0003	TERM Long Ter Estimate Estimate Date Of	ed Current Yield ³ ed Annual Income ³ Death	+0.00			
	Original Total Cos Original Adjusted Pool Factor		0.00					Gift ale Disallowance ation to Date	-			